
The Ultimate Guide to Create, Buy, Sell Crypto Art and Make Money in Digital Art

What is Crypto Art?

Crypto art is a new and exciting genre of digital art that is created and traded using blockchain technology. It differs from traditional forms of art in the way that it is produced, sold, and consumed.

Traditionally, art was created using physical materials such as paint, canvas, and sculpture. However, crypto art is created using digital tools and software. This means that it can be created by anyone with the necessary skills and technology, regardless of their location or background.

Crypto art is also sold and traded differently than traditional art. Instead of being sold through galleries or auction houses, crypto art is sold and traded online via NFT (non-fungible token) marketplaces. NFTs are digital certificates that represent ownership of a unique digital asset, such as a piece of crypto art.



Nft for Beginners: The Ultimate Guide to Create, Buy,Sell Crypto Art and make Money in Digital Art.

by Anthony Satoshi

★★★★ ★ 4.4 0	οι	ut of 5
Language	;	English
File size	:	645 KB
Text-to-Speech	:	Enabled
Screen Reader	:	Supported
Enhanced typesetting	:	Enabled
Word Wise	:	Enabled
Print length	:	119 pages
Lending	;	Enabled



This new way of creating and trading art has opened up a world of possibilities for artists and investors alike. Artists can now reach a global audience for their work, and investors can profit from trading crypto art in the same way that they would with traditional forms of art.

How to Create Crypto Art

Creating crypto art is relatively easy, provided you have the right tools and skills. The first step is to create a digital artwork using your preferred software or tools. Once you have created your artwork, you will need to convert it into an NFT.

To convert your artwork into an NFT, you will need to use an NFT marketplace. There are many different NFT marketplaces available, so you will need to do some research to find the one that best suits your needs.

Once you have found an NFT marketplace, you will need to create an account and upload your artwork. You will then need to set a price for your artwork and decide how many copies of your artwork you want to sell.

Once you have set a price and decided how many copies you want to sell, your artwork will be listed on the NFT marketplace. Once your artwork is listed, potential buyers will be able to Free Download it using cryptocurrency.

How to Buy Crypto Art

Buying crypto art is a relatively simple process. The first step is to find an NFT marketplace that sells crypto art. Once you have found an NFT marketplace, you will need to create an account and deposit cryptocurrency into your account.

Once you have deposited cryptocurrency into your account, you will be able to Free Download crypto art. To Free Download crypto art, simply find a piece of art that you like and click on the "Buy" button. You will then be prompted to enter the amount of cryptocurrency that you want to spend on the artwork.

Once you have entered the amount of cryptocurrency that you want to spend, you will be able to Free Download the artwork. The artwork will then be added to your collection and you will be able to view it and share it with others.

How to Sell Crypto Art

Selling crypto art is also a relatively simple process. The first step is to find an NFT marketplace that allows you to sell crypto art. Once you have found an NFT marketplace, you will need to create an account and upload your artwork.

Once you have uploaded your artwork, you will need to set a price for your artwork and decide how many copies of your artwork you want to sell. Once you have set a price and decided how many copies you want to sell, your artwork will be listed on the NFT marketplace.

Once your artwork is listed, potential buyers will be able to Free Download it using cryptocurrency. Once your artwork is sold, you will receive

cryptocurrency in exchange for your artwork. You will then be able to withdraw your cryptocurrency from your account and spend it as you wish.

How to Make Money in Digital Art


There are several ways to make money in digital art. One way is to sell your artwork as NFTs. As we discussed earlier, NFTs are digital certificates that represent ownership of a unique digital asset, such as a piece of crypto art.

You can also make money in digital art by creating and selling digital assets for use in video games, movies, and other creative projects. You can also sell your digital art as prints, t-shirts, and other merchandise.

If you are looking to make money in digital art, it is important to create highquality artwork that is appealing to potential buyers. You should also research the different ways to sell your artwork and promote your work to potential buyers.

Crypto art is a new and exciting genre of digital art that offers a unique way for artists to create, sell, and trade their work. If you are interested in making money in digital art, crypto art is a great way to get started.

To learn more about crypto art and how to make money in digital art, I recommend that you read the book "The Ultimate Guide to Create, Buy, Sell Crypto Art and Make Money in Digital Art." This book will teach you everything you need to know about crypto art, from creating your own artwork to selling your artwork for a profit.



Nft for Beginners: The Ultimate Guide to Create, Buy,Sell Crypto Art and make Money in Digital Art.

by Anthony Satoshi


★★★★★ 4.4 c	out of 5
Language	: English
File size	: 645 KB
Text-to-Speech	: Enabled
Screen Reader	: Supported
Enhanced typesetting	: Enabled
Word Wise	: Enabled
Print length	: 119 pages
Lending	: Enabled

DOWNLOAD E-BOOK 🚺



Drawing and Illustrations of the 18th Century: A Journey into Artistic Brilliance

Step into the captivating realm of art and history with "Drawing and Illustrations of the 18th Century." This comprehensive volume offers an...



Stay On Target Supplements: The Best Wingmen

In the high-stakes game of achieving your fitness goals, you need the best possible support. That's where Stay On Target Supplements comes in. Our...